
Digitization of ETH (Zurich) Sunspot Drawings

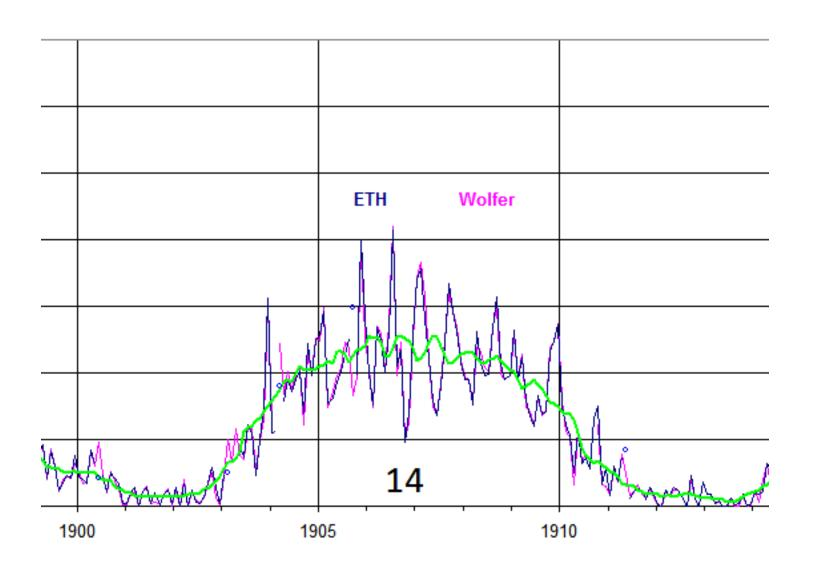
Leif Svalgaard June 18, 2019

Sunspots drawings at ETH

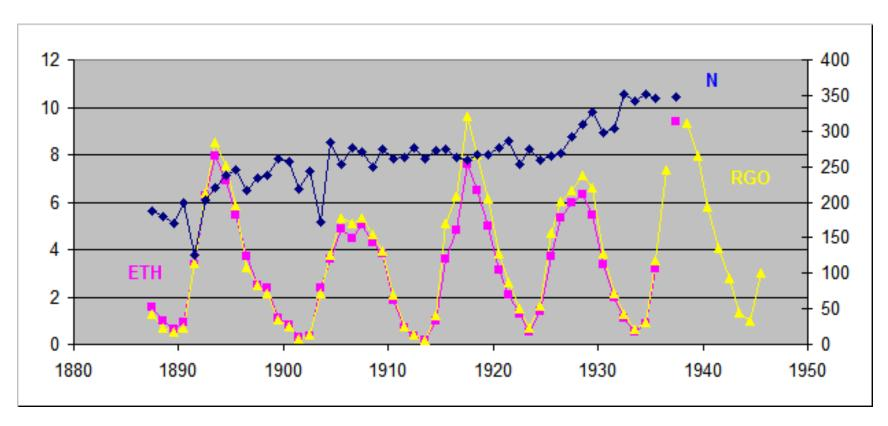
- Total material: the sunspot drawings start on 21 Dec. 1883 (sheet nr. 1) by Alfred Wolfer and end on 27 Dec. 1996 (sheet nr. 29296) by Hans Ulrich Keller
- The drawings up through 1937 have been digitized as images
- I have counted sunspot groups on all the images and constructed a daily digital dataset
- 1887-1937: 13024 observations, 42510 groups
- Need to do the rest...



Cycle 14 Peaks



Comparison with RGO



Yearly Means