



WSO

# Multi-Messenger Solar Physics Through Time



And the second s

Leif Svalgaard Stanford University w/ Hugh Hudson



February 19, 2019 at UCB https://leif.org/research

# Solar Multi-Messengers

# **Multimessenger solar astrophysics**

Hudson & Svalgaard PHYSICS TODAY FEBRUARY 2019

SOHO/FIT SOHO/LASCO, SOHO/MDI (ESA & NASA

The term "multimessenger astronomy"-combining different signals, or messengers, from the same astrophysical event to obtain a deeper understanding of it-is in the air nowadays, largely because of the remarkable success of the Laser Interferometer Gravitational-Wave Observatory (LIGO) in detecting gravitational waves1 (see PHYSICS TODAY, December 2017, page 19). Four messengers reach us from beyond the solar system: photons, neutrinos, cosmic rays, and now gravitational waves. Lost amid the current buzz, though, is that the Sun produces many other messengers.


Extreme UV Photons

Energetic Particles
Halloween
Event 2003
Event 2003

Lost amid the current buzz, though, is that the Sun produces many other messengers. And each messenger often sends us several different messages

#### The Carrington Event 1859 **Several Messages** ø AUGUST 30 AUGUST 31 AUGUST 3 2003 SEPTEMBER I Storm EPTEMBER I SEPTEMBER 6007 MIDNIGHT Geomagnetic Record SFE Ring Sep. 2 Curren 33 time-scale is incorrect 0 0.0 0.0902 Trees H.F. Jime- scale Value of Base-line for H.F. Magnet =

# We all Know about Marconi's Long-Distance Radio Transmissions



#### Guglielmo Marconi sends message from England to Newfoundland

Dec. 12, 1901

Dec 12. The Italian physicist Guglielmo Marconi, who sent wireless telegraphic messages across the English Channel from Dover, England, to Boulogne, France, on March 29, 1899, repeated his experiment today over the Atlantic Ocean, a distance of 2,232 miles.

In order to carry out this experiment, Marconi set up a 164-foot-




Guglielmo Marconi and his first wireless.

high antenna in Poldhu, Cornwall, England. Then, he erected a receiver in St. John's, Newfoundland, Canada. In spite of the earth's curvature, he received a Morse signal corresponding to the letter "S" from the Poldhu station across the ocean.

When Marconi realized the importance of his first discoveries in 1895, he asked the Italian Minister of Telecommunication to help him. But the minister found that Marconi's experiments were too extravagant. That's why Marconi went to England, where he won the support of Sir William Peace, the Postmaster General, who immediately understood the significance of the young Marconi's work. Thanks to Peace's perspicacity and the help of Professor Adolf Slaby, Marconi could hit his target today ( $\rightarrow 2/22/03$ ).

#### Wavelength ~350m

At this medium wavelength, reliable long distance transmission in the daytime is not really possible because of heavy absorption of the sky wave in the ionosphere (Marconi didn't know that, but he was lucky...)




Later he managed to send a message from US president Theodore Roosevelt to the King of the UK via his Glace Bay station in Nova Scotia, Canada, across the Atlantic on 18 January 1903.

# Kennelly Suggested a Wave Guide

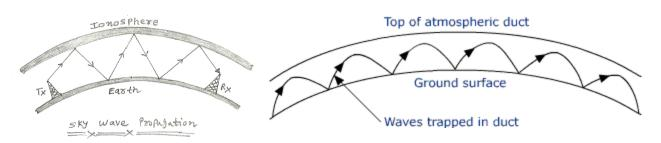
#### On the Elevation of the Electrically-Conducting Strata of the Earth's Atmosphere. 1902

and also upwards, until the conducting strata of the atmosphere are encountered, after which the waves will move horizontally outwards, in a 50-mile layer between the electrically-reflecting surface of the ocean beneath, and an electrically-reflecting surface, or successive series of surfaces, in the rarefied air above.




## Oliver Heaviside Got the Same Idea

And then comes the *most* famous part of the article. "There is another consideration. There may possibly be a sufficiently conducting layer in the upper air. If so, the waves will, so to speak, catch on to it more or less. Then the guidance will be by the sea on one side and the upper layer on the other." 10<sup>th</sup> ed. of Enclycopedia Britannica

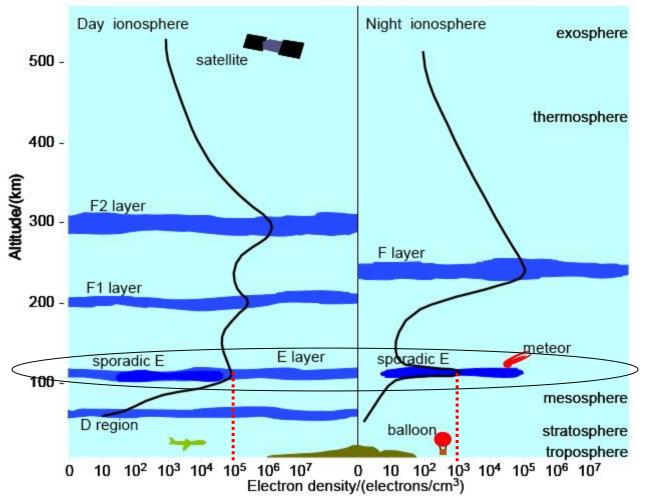


"there seems to be grounds for imagining that their **conductivity may be much greater than has hitherto been supposed**." B. Stewart 1882

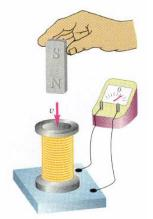


#### Dynamo

## Ionospheric Conducting Layers



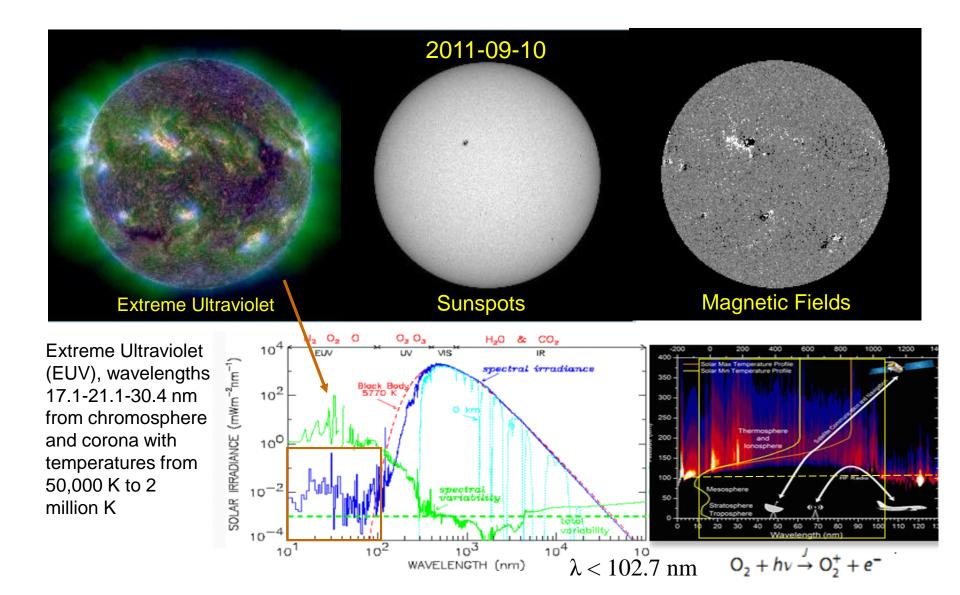
We need 1) something to produce the charges and 2) something to move them across the magnetic field



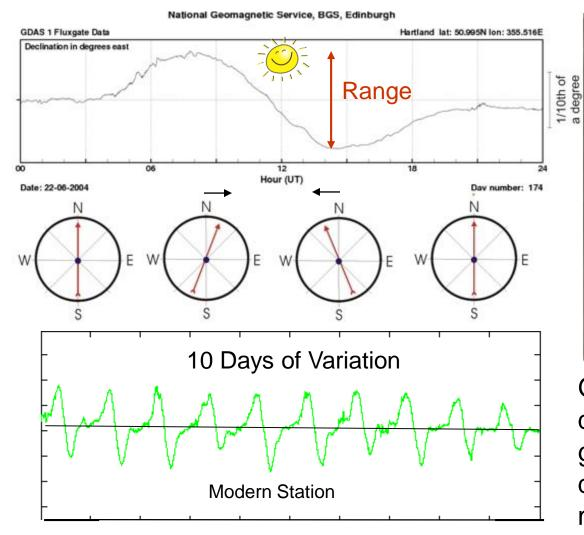
An effective dynamo process takes place in the dayside E-layer where the density, both of the neutral atmosphere and of the electrons are high enough.

We thus expect a geomagnetic response due to electric currents induced in the E-layer.

# The Source of the Ionization



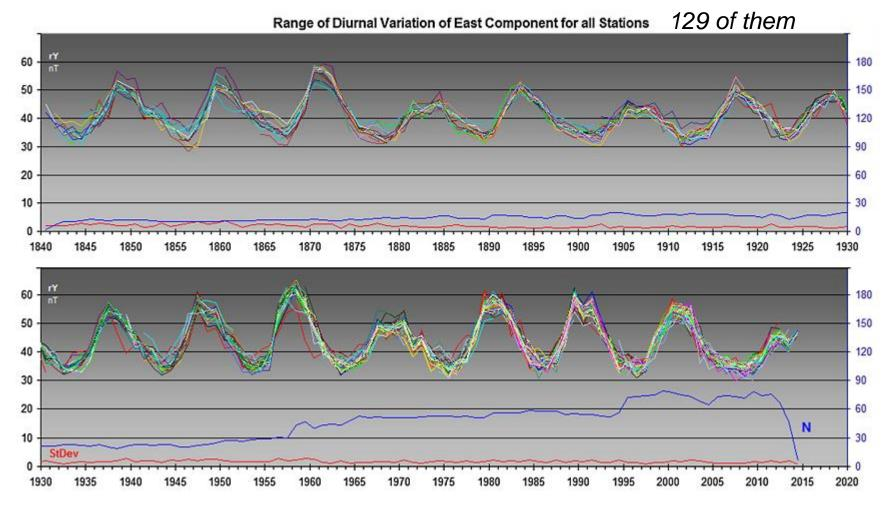
# The Diurnal Variation of the Direction of the Magnetic Needle



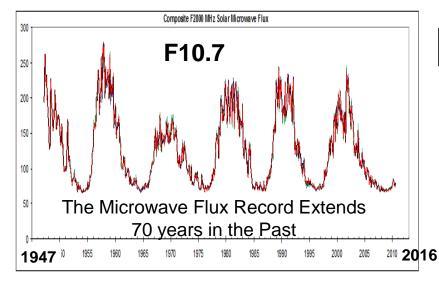


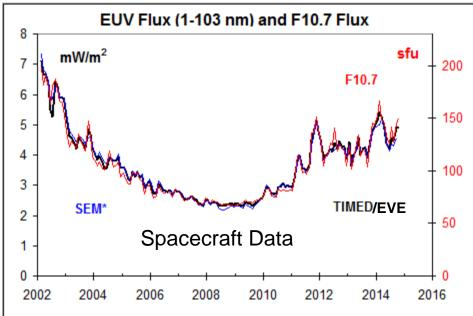
George Graham [London] discovered [1722] that the geomagnetic field varied during the day in a regular manner. 8

#### Observed Diurnal Ranges of the Geomagnetic East Component since 1840



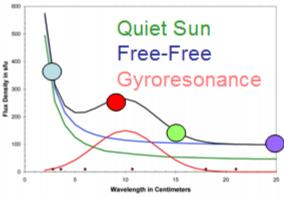
We plot the yearly average range to remove the effect of changing solar zenith angle through the seasons. What remains is the solar cycle modulation.





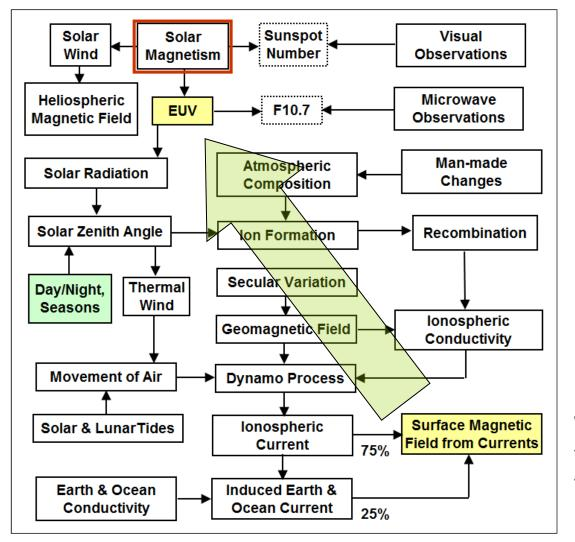
# EUV and its proxy: F10.7 Microwave Flux





10.7 cm= 2800 MHz

# The Effect of Solar EUV

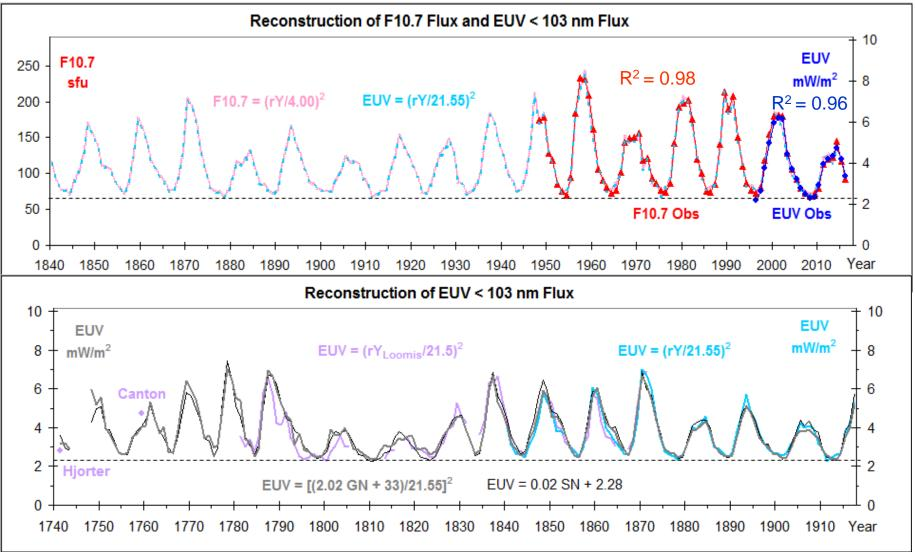


The EUV causes an observable variation of the geomagnetic field at the surface through a complex chain of physical connections.

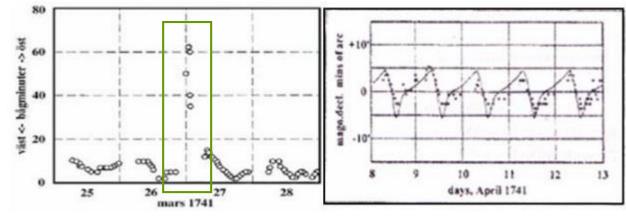
The physics of each link in the chain is well-understood in quantitative detail and can be successfully modeled.

We use this chain in reverse to deduce the EUV flux from the geomagnetic variation.

## Reconstructions of EUV and F10.7



## Observations in the 1740s



Right: Hjorter's measurements of the magnetic declination at Uppsala during April 8-12, 1741 (old style). The curve shows the average variation of the magnetic declination during April 1997 at nearby Lovö (Sweden).

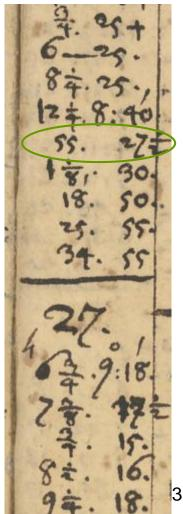
Left: Variation during strong Northern Light on March 27<sup>th</sup>. Also observed by Graham in London, showing that the aurorae and magnetic field are connected on a large scale and not just local meteorological phenomena.

Note there are really two phenomena going on, regular daily variation and sporadic, large aurora-related excursion...

This is from Hjorter's original notebook for that day. Observations were made with an instrument constructed by Graham.

#### **Olof Petrus Hjorter**

was married to Anders Celsius' sister and made more than 10,000 observations of the magnetic declination in the 1740s.



### The Science of Solar-Terrestrial Relations Began With Mairan's 1733 Book on the Aurora

1678-1771

TRAITE PHYSIQUE ET HISTORIQUE DE L'AURORE BORE'ALE.

Par M' DE MAIRAN.

Suite des Mémoires de l'Académie Royale des Sciences, ANNÉE M. DCCXXXI.

SECONDE EDITION. Revue, & augmentée de plusieurs E'claircissemens.



PARIS. ROYALE. L'IMPRIMERIE DE M. DCCLIV. 1754

The extraordinary Auroral Display observed in much of Europe [but not in cloudy Paris] on 6 March 1716 was considered by E. Halley to be a purely Terrestrial phenomenon of "Magnetic Vapors" rising from the polar regions into the sky.

Following a similar strong display in 1726 that caused great panic in France, the French Government charged J.-J. Dortous de Mairan to provide a scientific explanation for the display just like the J.DORTOUS DE MAIRAN Royal Soc. had asked Halley to give ten years earlier. 14

# Mairan's Speculation About a Solar-Terrestrial Relationship

p. 265 Suppolé que la matière de l'Atmolphère Solaire ne foit ni Sur les modifumineule ni enflammée par elle-même & dans la fource, foations que ne peut-il point arriver, 1.º Qu'elle devienne l'un & l'autre, l'Atmolphère en tout ou en partie, & plus ou moins vîte, en tombant dans les couches les plus élevées de l'Atmolphère Terrestre, de la même manière que certains Pholphores s'allument étant expolés à l'air, ou mélés avec certaines liqueurs !

Sur les Taches du Soleil. Ne feroit - ce point à quelque femblable précipitation de parties de l'Atmosphère du Soleil, que feroient dûes les Taches qu'on voit si souvent sur la surface de son Globe ? Et ne pourroit-on point découvrir quelque analogie entre la fréquence, les cessations & les retours de ces Taches, & les apparitions, les retours & les cessations de la Lumière Zodiacale ?

Mairan speculated that the Aurora is due to the interaction of a material solar atmosphere [extending out past the orbit of the Earth] and visible during total eclipses. He raised the question whether the variation of the number of sunspots were also related to variations of the solar atmosphere.

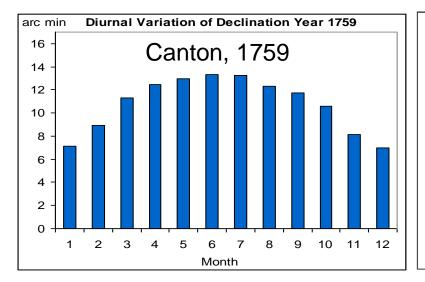


#### There Must be More than One Cause

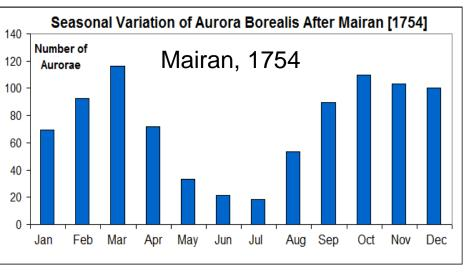
John Canton [1759] made more than 4000 observations of the Declination on 603 days in London. Most days were regular, but some were not, and on those an aurora was always seen He concluded that "*The irregular diurnal variation must arise from some other cause than that of heat communicated by the sun*".

#### The different seasonal variations are important clues to the physical processes at work:

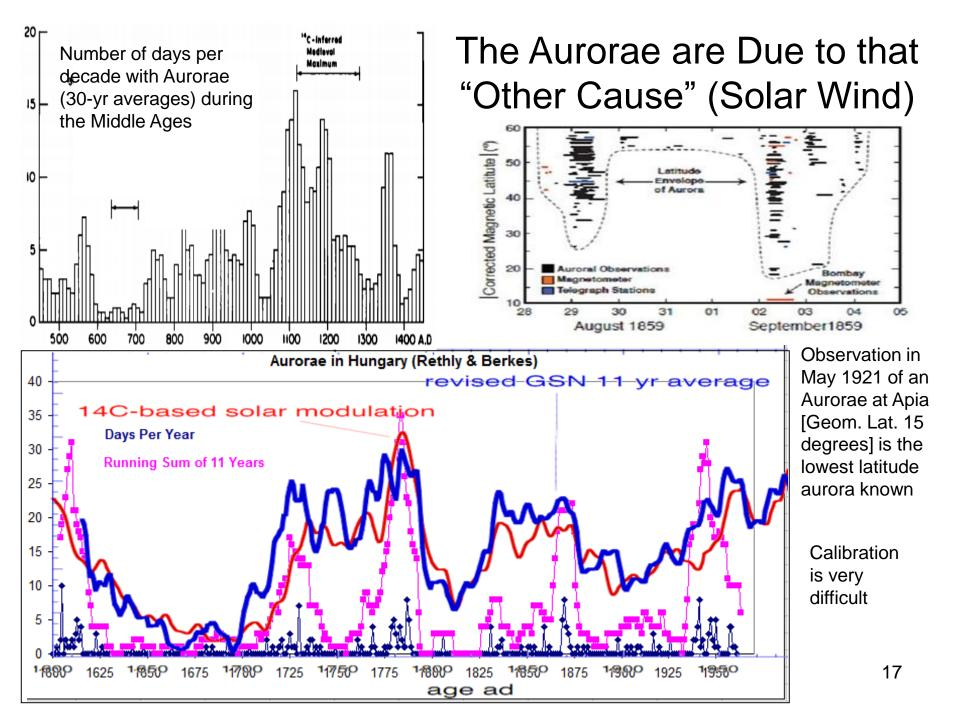
Solar 'Rays' dependence on Zenith Angle



Solar 'Matter' Semiannual variation



But a century would now pass before further progress could be made ... 16



# We do have some Auroral data much further back in time ...



1: The reverse of the Babylonian tablet (VAT 4956) that contains the record of the aurora in 567 BC. (Staatliche Museen, Berlin/Olaf M Teßmer)

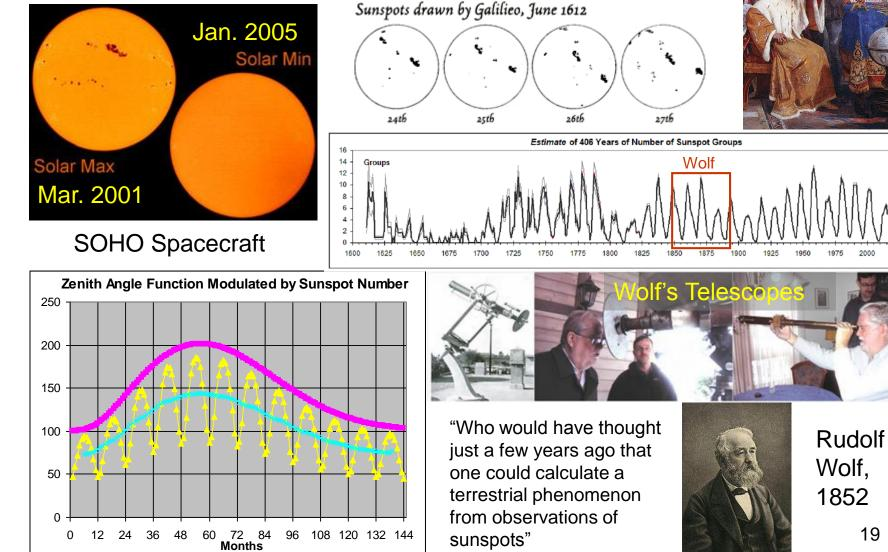
## 567 BC

But it is hard [impossible] to 'calibrate' such observations

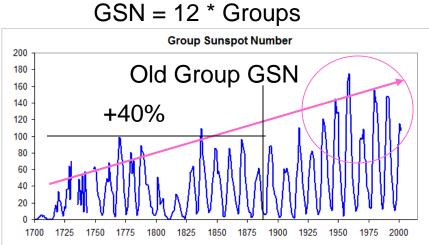
Another possible aurora was described by the prophet Ezekiel (I: 1-28) in 593 BC in Baghdad

The geomagnetic Latitude of Baghdad back then was higher than today

## 400-year Sunspot Cycle Record

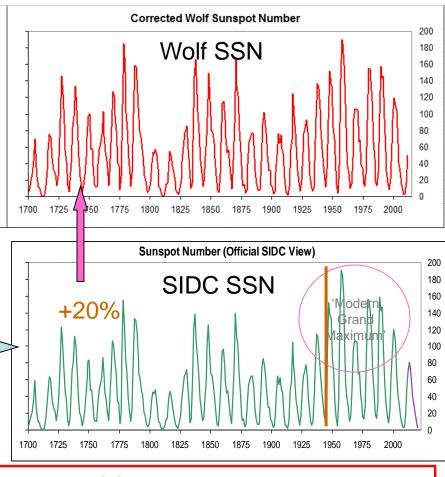


# The Tale of Two Sunspot Numbers



The old 'official' sunspot number [maintained by SIDC in Brussels] showed a clear 'Modern Maximum' in the last half of the 20<sup>th</sup> century.

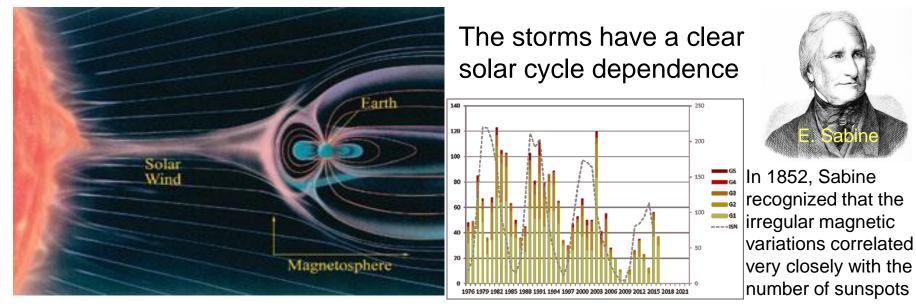
Correct GSN by +40% before ~1885 Correct WSN by -20% after 1946, because of weighting of the count introduced then (the Waldmeier Jump)



WSN = 10 \* Groups + Spots

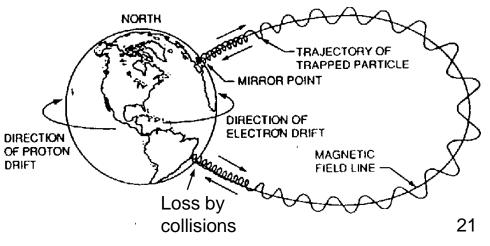
The new SSN series suggest that there likely was no Modern Grand Maximum<sup>20</sup>

# Geomagnetic Storms Due to Much Enhanced 'Ring Current'

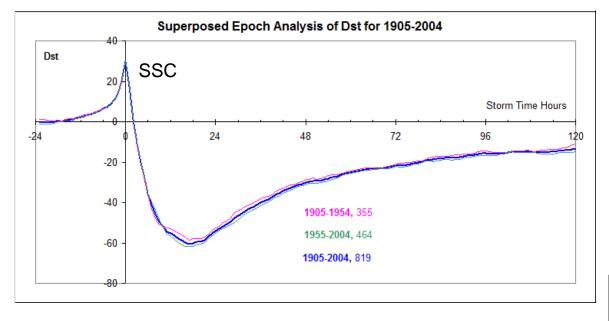


Oppositely particles trapped in the Van Allen Belts drift in opposite directions giving rise to a net westward 'Ring Current'.

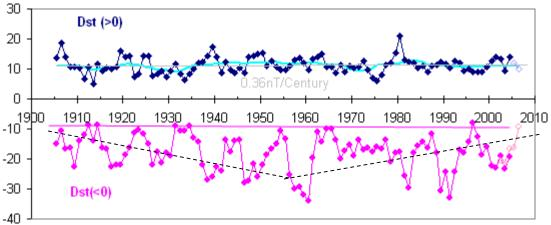
The Dst geomagnetic index [departure from quiet conditions] is a measure of the energy in the Ring Current



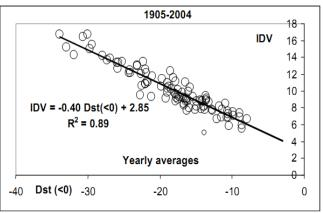
# Dst Index and the Nachstörung



Dst (Love) Separately for Negative and Positive Values

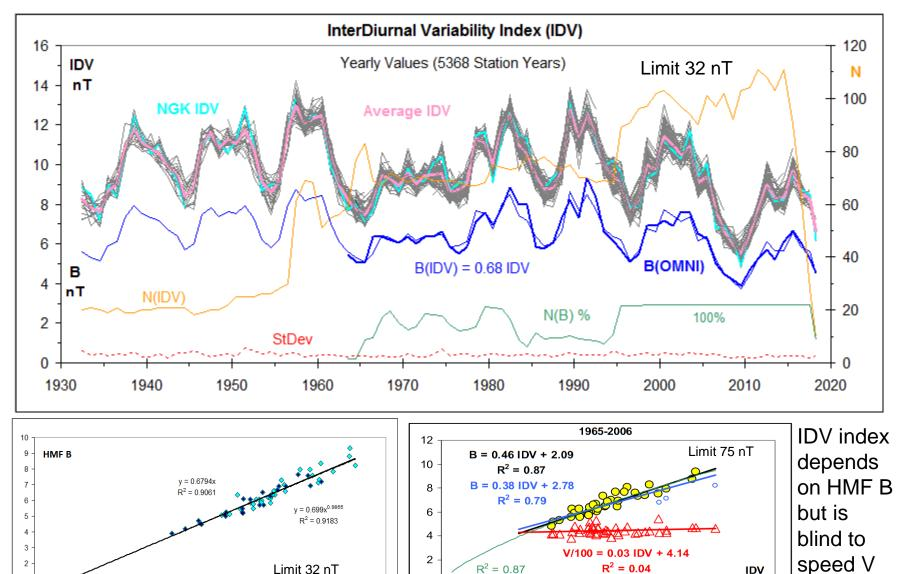


Since the daily variation is fairly regular from day to day we can eliminate it by considering the difference between consecutive days. The new IDV-Index is the difference from one day to the next without regard of the sign between the midnight values of the horizontal component H. The importance of this quantity was first recognized by the Scotsman Broun in 1861



The IDV-index is a good proxy for the negative part of Dst 22

## IDV is a Good Proxy for HMF B

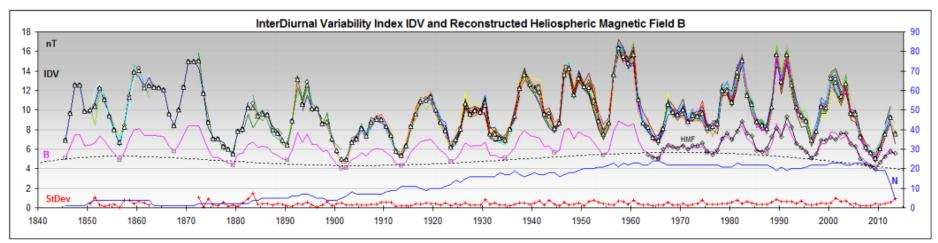


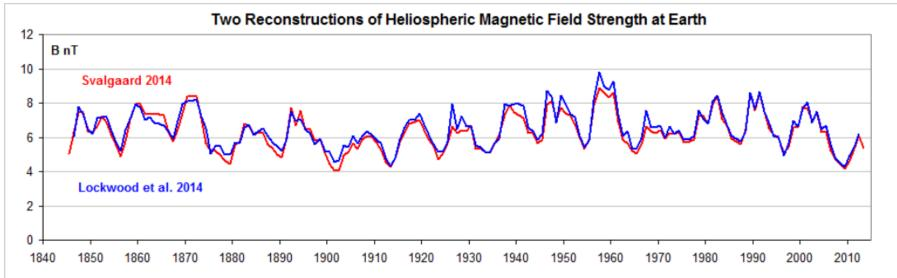
10 11 12 13

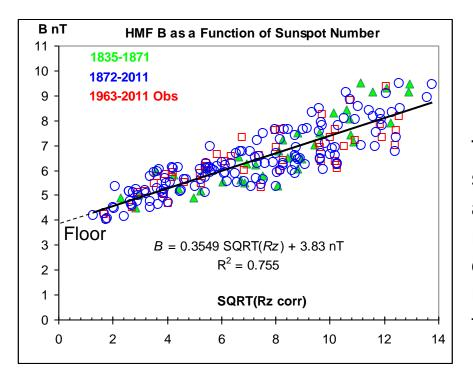
IDV

2 3 4 5 6 7 8 9

#### Applying the relationship we can reconstruct HMF magnetic field B with Confidence:

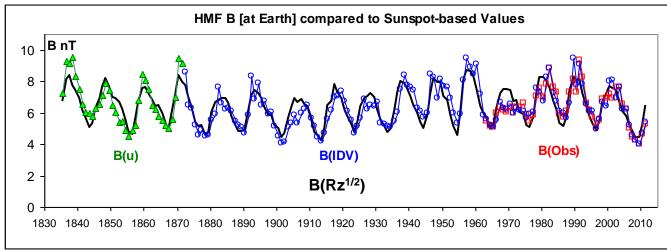






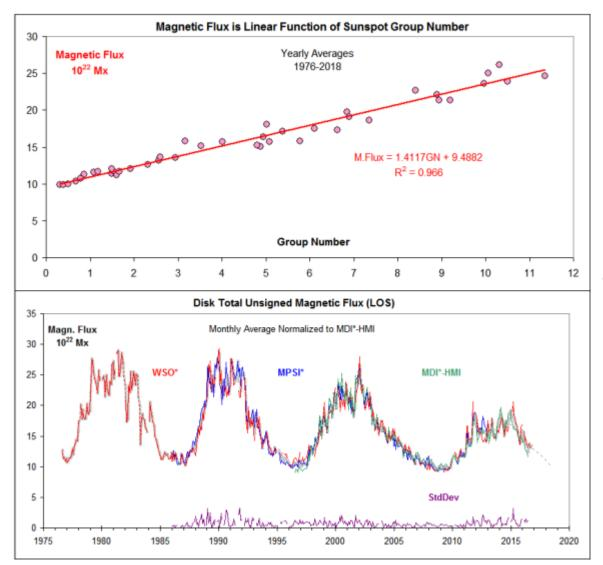
# HMF *B* and Sunspot Number

The main sources of low-latitude largescale solar magnetic field are large active regions. If these emerge at random longitudes, their net equatorial dipole moment will scale as the square root of their number. Their contribution to the HMF strength should then vary as  $Rz^{\frac{1}{2}}$  (Wang and Sheeley, 2003)



There does not seem to be evidence that the last 50 years were any more active than 150 years ago

# Magnetic Flux and Group Number



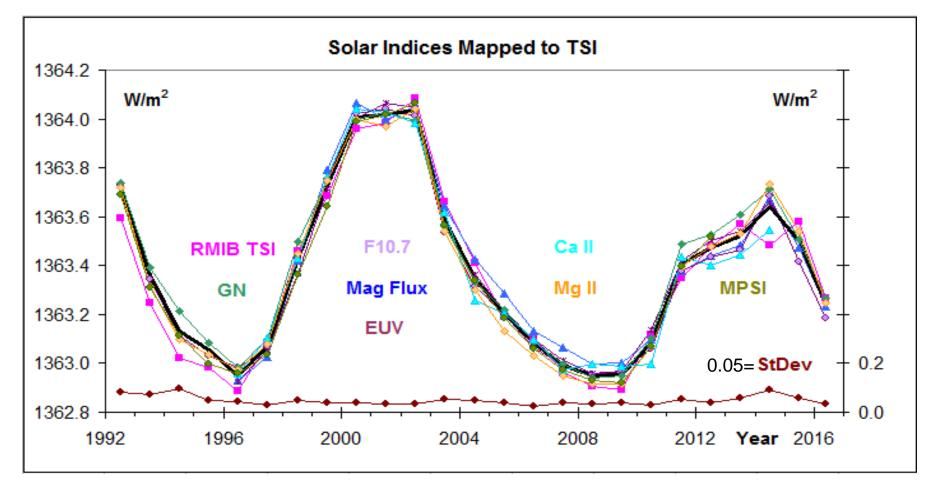
The total magnetic flux has a strong linear correlation with the Sunspot Group Number

There is an offset for zero GN giving us a 'floor' of the magnetic flux

Total Disk Unsigned LOS magnetic flux from WSO, MWO, MDI, HMI (normalized to HMI)

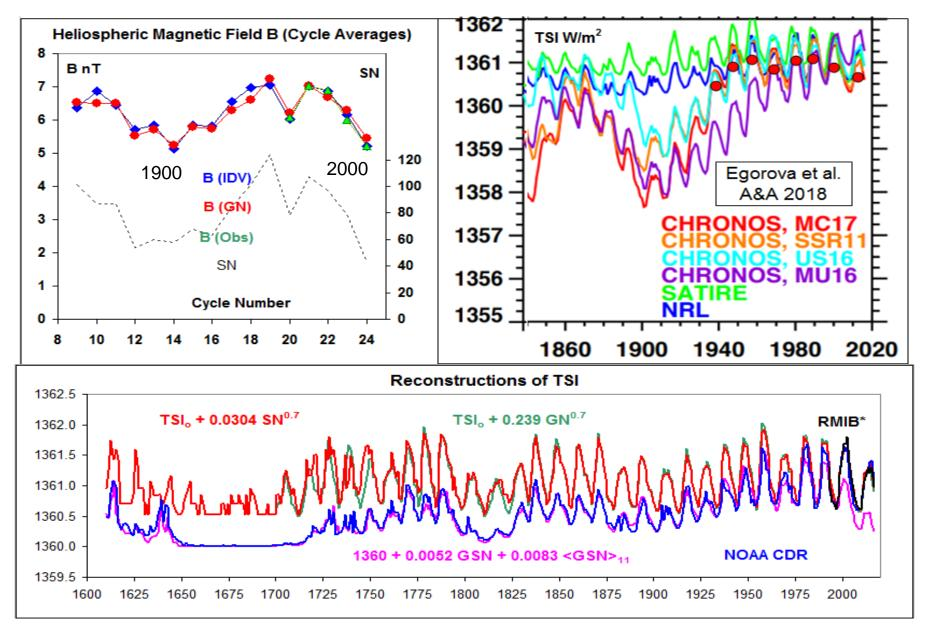
"The results of this work strengthen support for the hypothesis that variation in solar irradiance on timescales greater than a day is driven by photospheric magnetic activity". Yeo et al., A&A 570, A85 (2014) 26

# Solar Indices Mapped Linearly to TSI



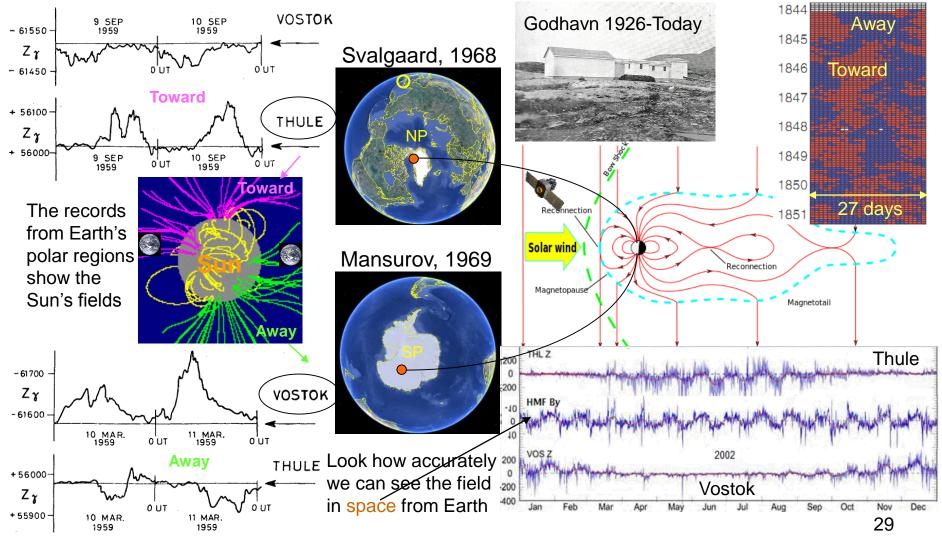
The TSI record is that by the Belgian Meteorological Institute [RMIB]

### **Tension Between B and Modelled TSI**



### Magnetic Fields on Earth and in Space

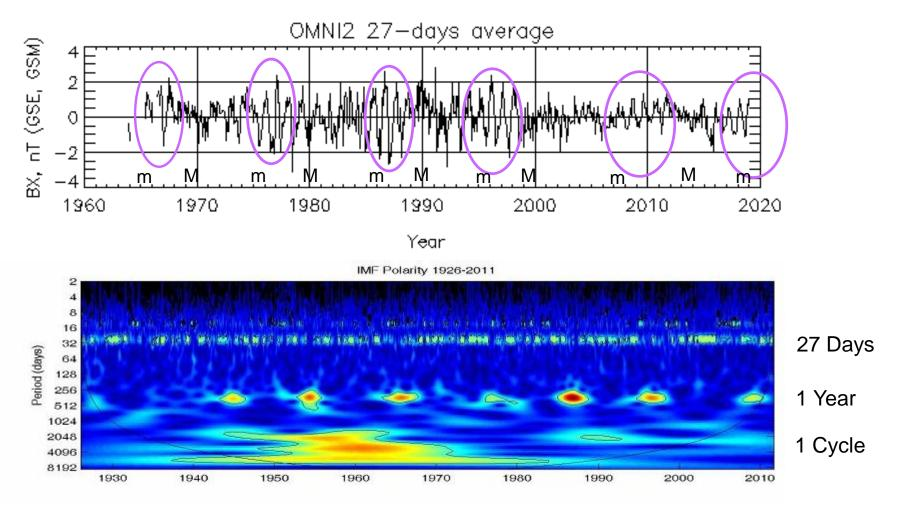
The solar system is permeated by magnetic fields coming from the Sun with the Solar Wind and connecting with the field of the Earth [and other planets]



#### **Annual Variation of Dominant Polarity: Rosenberg-Coleman Effect**

Caused by 'flatness' of the Heliospheric Current Sheet

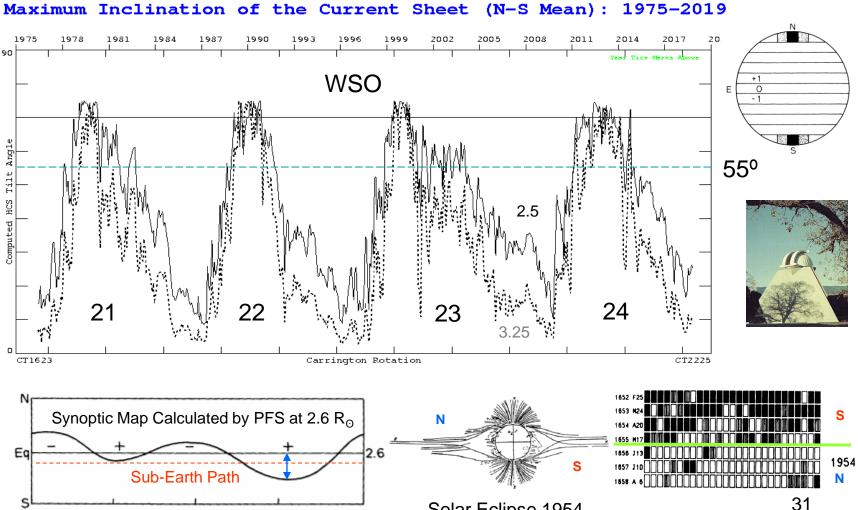
Balance between polar fields and low-latitude fields determines the Flatness of HCS



Proves Polar Field Reversals in the Past. Using the Svalgaard-Mansurov effect we can see the R-C effect all the way back to 1844

# Latitudinal Extent of the HCS

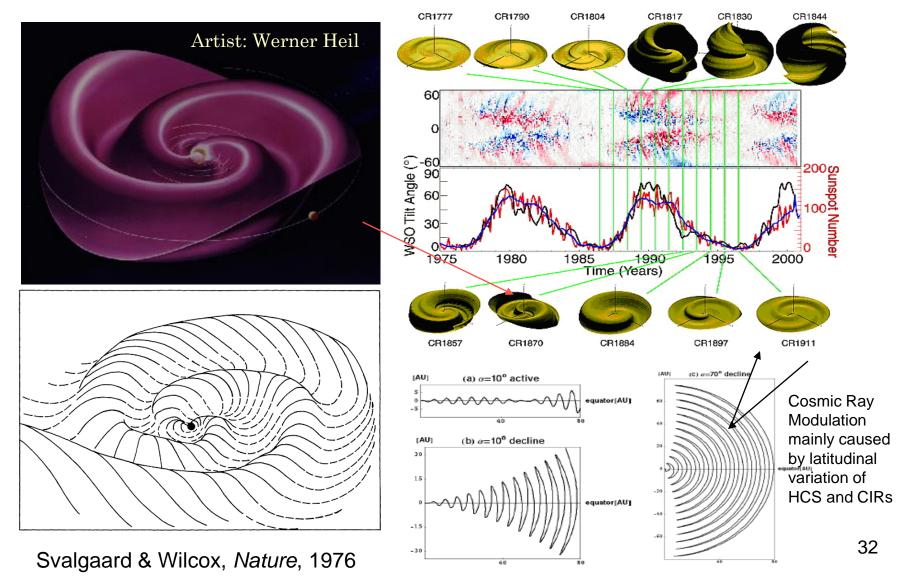
Not the 'Tilt"



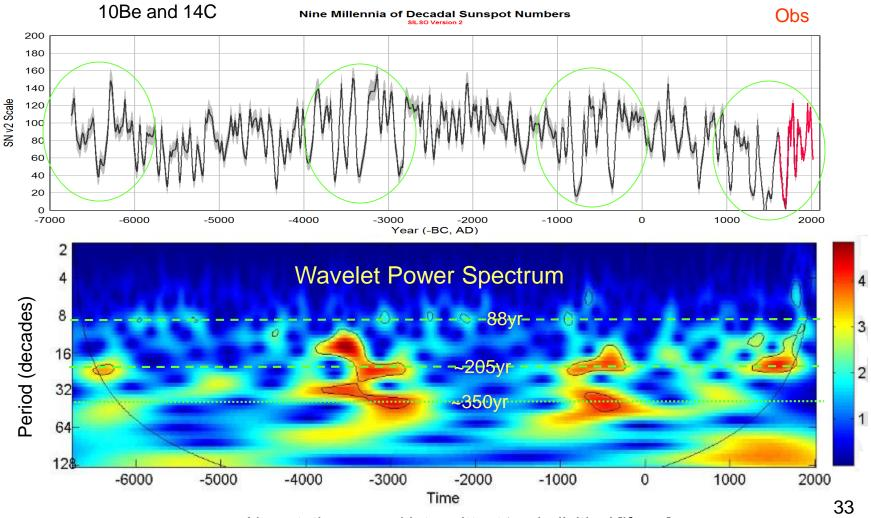
Solar Eclipse 1954

Sector Structure

# The Heliospheric Current Sheet

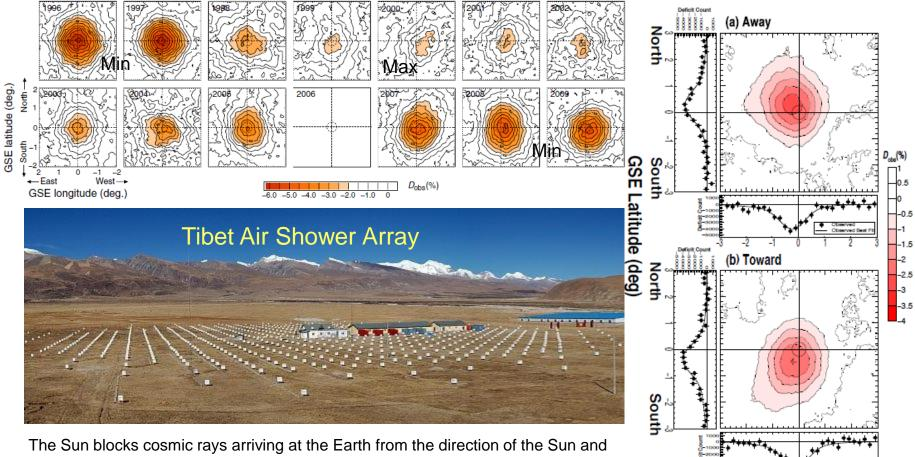


# Nine Millennia of Solar Activity



Non-stationary and intermittent 'periodicities' [if any]

# The Sun's Cosmic Ray Shadow



West

GSE Longitude (deg)

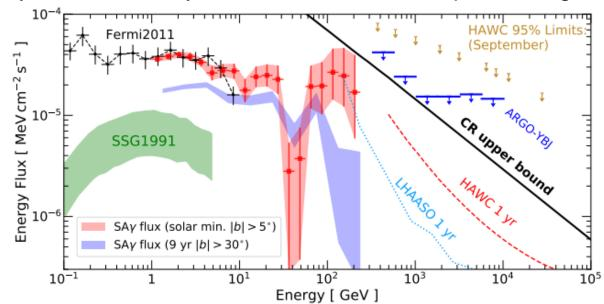
East

34

The Sun blocks cosmic rays arriving at the Earth from the direction of the Sun and casts a shadow in the cosmic-ray intensity. Cosmic rays are charged particles and their trajectories are deflected by the magnetic field between the Sun and Earth, depending (inversely) on the magnetic field strength B and polarity, and can thus be used as probes of the field: yet another Messenger. Shows that the popular PFS model underestimates the field by at least 50%.

## The Gamma-Ray Spectrum of the Sun

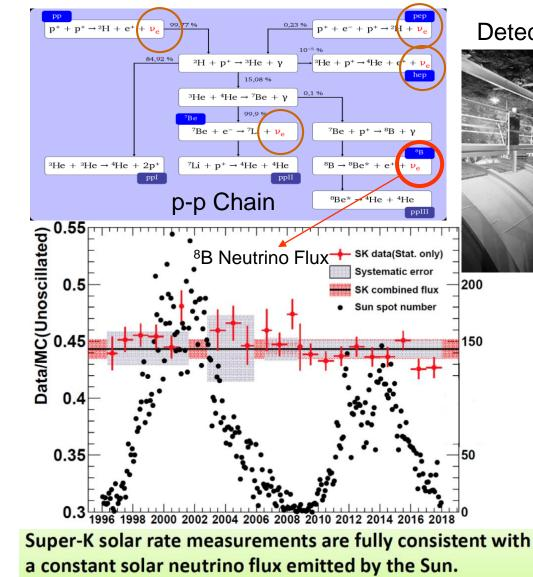
The solar disk is a bright, hard-spectrum gamma-ray source due to its constant bombardment by cosmic rays, which interact with the solar atmosphere (including deep under the optical photosphere) and produce gamma rays. The gamma rays from the solar disk (SAy), are a new probe (Messenger) of cosmic rays in the solar system and of solar atmospheric magnetic fields.




The 9-year averaged SAy flux and the solar minimum SAy flux. The 'dip' around 40 GeV is not understood. The theoretical maximum gamma-ray flux that the Sun can produce with cosmic rays is shown by the black solid line.

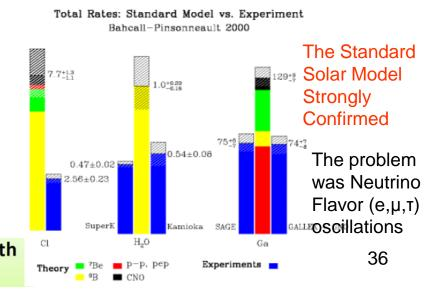
The production of SA $\gamma$  also produces solar atmospheric neutrinos (yet another Messenger). The Sun can be detected by large neutrino telescopes, such as IceCube, where a search is ongoing. These neutrinos are backgrounds for solar dark matter searches...

# Solar Neutrinos [Not a Problem Anymore]



**Detectors Sensitive to Different Energies** 





# Helioseismic Probing of the Interior

Helioseismology aims to measure Doppler data of the travel times of waves propagating between two points located on the solar surface. The travel times are then inverted to infer sub-surface properties.

Are there one or

multiple cells of

Important for the

meridional

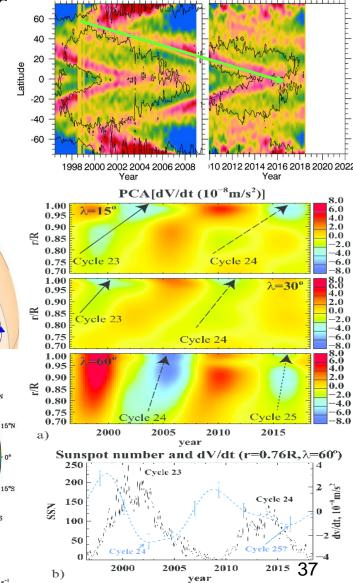
circulation?

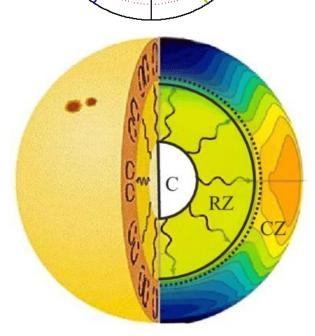
solar dynamo

(a)

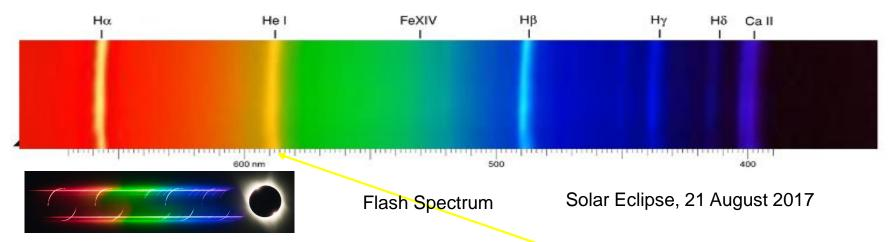
10 15 m s

Torsional Oscillation and the Extended (17yr) Solar Cycle





Surprise: 'solid body' rotation in radiative interior Perhaps: 'rapid' rotation in solar core [??] **Spectroscopy**: John W. Draper, first president of the American Chemical Society declared in 1876 in his inspiring presidential address:

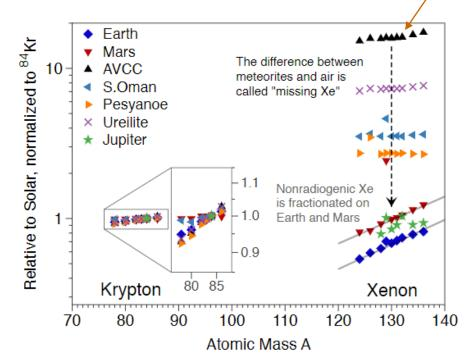


"And now, while we have accomplished only a most imperfect examination of objects that we find on the earth, see how, on a sudden, through the vista that has been opened by the spectroscope, what a prospects lies beyond us in the heavens! I often look at the bright yellow ray emitted from the chromosphere of the sun, by that unknown element, Helium, as the astronomers have ventured to call it. **It seems trembling with excitement to tell its story**, and how many unseen companions it has. And if this be the case with the sun, what shall we say of the magnificent hosts of the stars. [...] Is not each a chemical laboratory in itself?"

# The 'Xenon Paradox' May be Another Solar Messenger


Atmospheric xenon is strongly mass fractionated and Xe is the only noble gas that can escape as an ion in a photo-ionized hydrogen wind. Models suggest that a minimum requirement for Xe escape is that solar EUV irradiation needs to exceed 10×that of the modern Sun (Zahnle et al. 2018).

Terrestrial atmospheric Xe has two unique features. First, atmospheric Xe is depleted by a factor of 20 compared to the Ar/Kr/Xe elemental pattern defined by chondrites. Second, atmospheric xenon is strongly enriched in heavy relative to light isotopes compared to other known solar system components. These two features form the "xenon paradox".

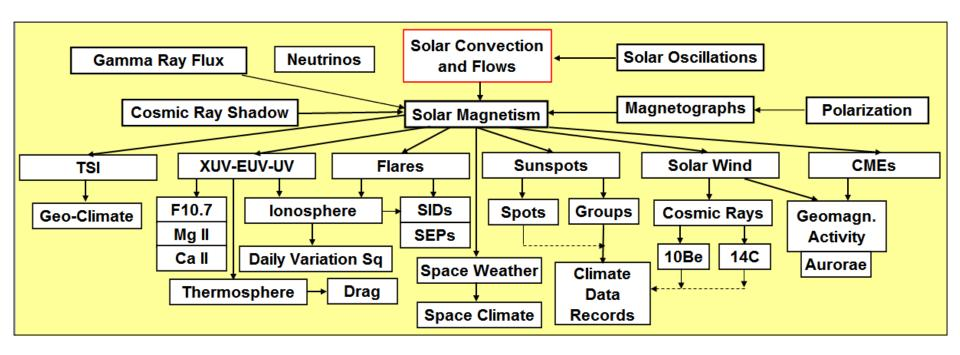


The Rosetta-Mission to Comet 67P/C-G found Xe isotopical abundances similar to that of the early Earth and very dissimilar to that in Chondrites and the Solar Wind possibly indicative of different conditions for solar activity [EUV] of the early Sun.

We have not yet fully decoded this particular message, but it is an example of messages hiding in unexpected places. There are undoubtedly many more...



### The Great System of Which We Make a Portion



M. Faraday wrote to R. Wolf on 27th August, 1852: "I am greatly obliged and delighted by your kindness in speaking to me of your most remarkable enquiry, regarding the **relation existing between the condition of the Sun and the condition of the Earths magnetism**. The discovery of periods and the observation of their accordance in different parts of the great system, of which we make a portion, seem to be one of the most promising methods of touching the great subject of terrestrial magnetism...

# Abstract

The concept of Messengers from space that tell us about the physics of objects in the Universe has been much in the news lately with the discovery of gravitational waves, but the Sun is also sending us a diverse suite of astrophysical 'messages', some that only recently have been decoded and read. The true dawn of multi-messenger astronomy actually occurred with observations of phenomena caused by solar emissions. The [growing] list of such 'messengers' includes, among others, electromagnetic radiation, solar wind plasma interactions with the Earth's magnetic field, using the ionosphere for radio propagation, modulation of cosmic rays, neutrinos, and more. In fact, we have a broader array of messengers from the Sun than from any other astronomical object. In this talk, I'll discuss several of those messengers and what they teach us about the sun and especially about the long-term evolution of solar activity.